Mini Kube

Wall Light

Finishes - White Only

Read these instructions before commencing installation & retain them for future reference.

IP20 ⊕ **(€** 240V 3.5W

Important Information

It is recommended that luminaires are installed by a qualified electrician. The installation of this product must comply with the current edition of the IEE wiring regulations BS7671.

These products are designed for connection to a 240V 50Hz supply. Any damaged parts should be replaced as soon as possible. KSR will not accept responsibility for any claims arising from a poor

Important User Advice

installation.

Always switch off mains supply before installation or servicing. KSR recommends cleaning with a soft lint free cloth to maintain the finish, do not use abrasive cleaners on this product.

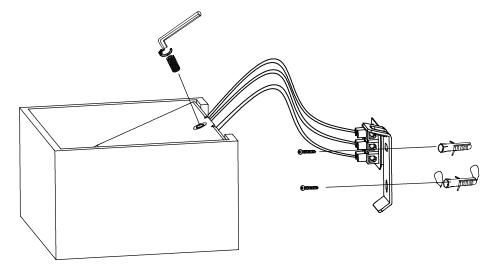
Installation Details

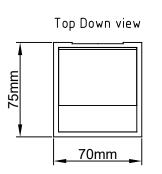
Remove the retaining screw from the base of the wall light holding the back plate to the fitting.

Secure the back plate to a suitable surface, dressing supply cable to ensure it does not become snagged.

Connect the mains supply to the terminal black following the marking on the base and/or the guide in Fig 1 as below.

Place the fitting back on to the base plate and secure with the allen screw. Turn on the power and test.





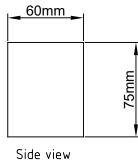
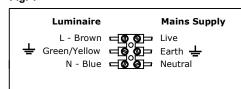


Fig. 1





Lamp Details

Light Source: LED Module Wattage: 3.5W

CCT: 3000k Warm White Lumen output: 320 Lumen

KSR Lighting Aftersales: 023 92 674343

E-mail: info@ksr-lighting.co.uk